

Australian Institute of Criminology

Trends & issues in crime and criminal justice

ISSN 1836-2206 (Online) | ISBN 978 1 925304 64 0 (Online)

No. 599 September 2020

Abstract | The Global Policing Database is used to update a 2007 systematic review of the impact of street-level law enforcement interventions on drug crime and drug-related calls-for-service. A total of 26 studies (reported in 29 documents) were eligible for this updated review. Eighteen of the 26 studies reported sufficient data to calculate effect sizes.

We find that, overall, street-level policing approaches are effective in reducing drug crime, particularly those involving partnerships. We also find that geographically targeted law enforcement interventions are more effective in reducing drug crime than standard, unfocused approaches. Approaches that target larger problem areas for intervention are more effective for reducing drug crime (but not calls-forservice) than approaches that focus on micro problem places.

Street-level drug law enforcement: An updated systematic review

Lorraine Mazerolle, Elizabeth Eggins and Angela Higginson

Australian drug policy costs between A\$1.03b and A\$1.07b each year (Ritter, McLeod & Shanahan 2013). This estimate includes police services, judicial resources, legal expenses, corrective services, Australian Federal Police, Australian Customs, and Border Force. Nearly two-thirds of drug policy expenditure is spent on state and federal law enforcement activities (Ritter, McLeod & Shanahan 2013). These activities include both proactive street-level drug law enforcement tactics—including third party partnership policing (eg police working with business and other government regulators) as well as problem-oriented policing (Weisburd & Majmundar 2018)—and a range of reactive, 'standard' policing tactics including crackdowns, raids, and buy-busts.



A 2007 Campbell Collaboration systematic review of the effectiveness of street-level drug law enforcement activities (Mazerolle, Soole & Rombouts 2007) found that proactive interventions (such as problem-oriented, partnership and community-wide policing approaches) were more effective at reducing drug-related calls-for-service and drug crime than business-as-usual or 'standard' (usually reactive) law enforcement tactics. Since 2004, when the literature search for the 2007 review was conducted, the landscape around street-level drug law enforcement has changed. Police now face a range of new and emerging drug problems, including synthetic and prescription drugs and new forms of street-level drug distribution, including online markets and postal services for purchasing and distributing illicit substances. In addition, the Global Policing Database demonstrates that high-quality impact evaluations of policing interventions have trebled since 2004 (Mazerolle et al. 2017). Therefore, there is a need to understand whether the findings of the previous review are still applicable, given the shifts in the drug landscape and the increase in evaluations of police practice. This report updates the 2007 review, and provides the most up-to-date and high-quality evidence to inform policy and practice on street-level drug law enforcement.

Method

The updated review uses the Global Policing Database (GPD) to capture evaluations of the impact of street-level law enforcement interventions on drug crime and drug-related calls-for-service. The GPD is an online searchable database designed to capture all published and unpublished experimental and quasi-experimental impact evaluations of policing interventions conducted since 1950. It is compiled by systematically searching, retrieving, and screening published and unpublished literature that reports on impact evaluations of policing interventions. There are no restrictions on the types of policing techniques, outcomes or language. A complex search string was used to search more than 60 academic databases for relevant documents (see Higginson et al. 2015 for full methodological protocol). Table 1 contains the terms used to search the GPD for research published between January 2004 and December 2018. In addition to searching the GPD, we harvested the reference lists of all included studies and of previous reviews related to drug law enforcement. A team of research staff, supervised by Eggins, were trained with standardised materials to screen records retrieved from the search and code eligible studies. The coding of all eligible studies was cross-checked by Eggins and Higginson prior to synthesis.

	ura caayah tayyaa	Highly duye acce	ifia lavy aufaysamant ay duya	
Drug search terms			Highly drug-specific law enforcement or drug market terms	
addict*	mephedrone	bust*	interdict*	
acid	methadone	buy	launder*	
amphet*	meth	caution*	legali*	
bath*	naloxone*	closedown*	market*	
benzo*	narco*	"close down*"	network*	
cannab*	opiate*	"close-down*"	operation*	
cocaine	opioid*	confisc*	precursor*	
"date rape"	oxy*	covert	raid*	
"date-rape"	overdos*	crack*	rave*	
depressant*	pharma*	dark*	referral*	
drug*	poly*	deal*	sale*	
ecstasy	precurs*	decrim*	saturat*	
fentanyl	prescri*	delivery	smuggl*	
GBL	pseudo*	deliveries	stop*	
GHB	psychoactive	demand*	sting*	
nallucino*	Rohypnol	depenali*	substitute*	
heroin	speed	disposal*	suppl*	
llicit*	spice*	disrupt*	suppress*	
mpair*	spik*	diver*	sweep*	
nject*	steroid*	eradic*	traffick*	
ntoxica*	stimulant*	expiation	undercover	
cetamine	substance*	farm*		
_SD	synthetic*	harm*		
marij*	tranquili*	informant*		
MDMA	weed	informer*		

Note: Terms were combined with Boolean 'OR' to search titles and abstracts of all GPD records

Inclusion criteria

Types of interventions

Consistent with the 2007 review, this update includes any study where the intervention is initiated, managed, and/or implemented by police to reduce or prevent illicit drug use, drug dealing, or associated drug problems at problem places. The updated review includes policing interventions where:

- the intervention targets, at least in part, illicit drugs (eg heroin, cocaine, methamphetamine, cannabis); and
- street-level drug law enforcement is either the only intervention or is one component of a larger intervention.

The review excludes interventions where:

- the intervention targets the illegal use, sale or trafficking of licit substances (eg tobacco, alcohol, solvents) or prescription drugs;
- judicial, correctional and treatment or anti-drug strategies are run exclusively by non-police personnel (eg customs, army);
- police target the wholesale, manufacture or importation of drugs; or
- police interventions are aimed at individuals (eg arrest referral).

Types of participants and settings

This review considers the impact of street-level drug law enforcement interventions on the following population subjects:

- individuals of any age, gender, or ethnicity;
- micro places (eg street corners, buildings, police beats, street segments); and
- macro places (eg neighbourhoods, communities, police districts, cities).

In line with the 2007 review, interventions must be focused on geographic places. No limits are placed on the geographical regions reported in the studies (ie we include high-, low- and middle- income countries in the review).

Types of outcomes

The review includes studies where the reported outcome is drug crime aggregated at the place level. 'Drug crime' is defined as any outcome that falls into one or more of the following categories:

- a drug activity classified as illegal by legislation, including:
 - selling, buying, manufacturing, or possessing drugs or paraphernalia;
 - public nuisance due to illicit drugs (not alcohol); and
 - driving under the influence of drugs (not alcohol).
- variables suggestive of drug crime, including:
 - drug-related arrests;
 - · drug-related fines, citations or notices;
 - drug-related calls-for-service;
 - · drug-related convictions; and
 - drug-related recidivism.

In line with the 2007 review, this update includes data captured by official sources (eg calls-for-service, arrests, convictions) but excludes outcome data measured via self-report instruments (eg surveys, questionnaires), interviews or observations.

Types of research designs and comparators

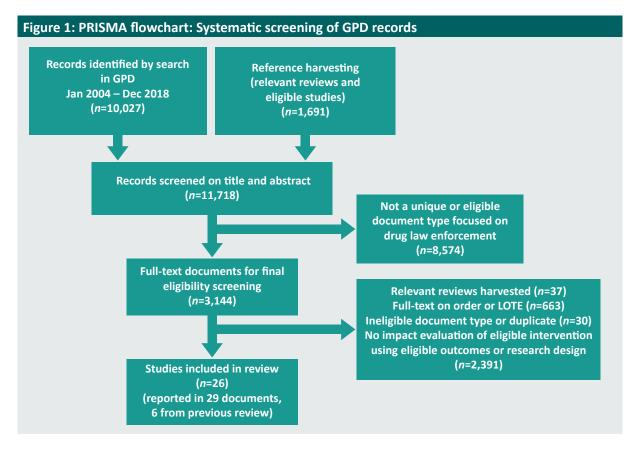
The review includes quantitative impact evaluations that use a randomised experimental or quasi-experimental design with a comparison group that does not receive the intervention. It includes studies where the comparison group receives 'business-as-usual' policing, no intervention or an alternative intervention (treatment—treatment designs). The review retains the research design thresholds used in the 2007 review, and only includes quasi-experimental studies where there is a comparison condition (unmatched or matched) and a baseline pre-intervention measure of eligible outcomes. All other weaker research designs are ineligible for this review.

Results

Search and screening

The systematic search within the GPD identified 75,005 records, with citations gathered from over 60 databases and research repositories. Of these, 10,027 had been full-text screened as reporting (or potentially reporting) on a quantitative impact evaluation of an intervention pertaining to police or policing. These records were then processed using SysReview (review management software, Higginson & Neville 2014) to determine their eligibility for the current review. In addition, we harvested and processed potentially eligible studies from the reference lists of 37 reviews relevant to the topic area and all eligible studies. Figure 1 provides a PRISMA flowchart showing the attrition of records through the systematic screening stages.

A total of 26 studies (reported in 29 documents) were eligible for the review, including six studies from the 2007 review. Of these, 18 studies reported sufficient data to calculate effect sizes and are included in the meta-analysis. Only three randomised controlled trials were identified, and all but two studies (one each in the United Kingdom and Canada) were conducted in the United States. All 26 studies are summarised in the appendix in Table A1.



Meta-analysis and summary of eligible studies

All the studies included in the meta-analysis reported counts or rates of crime, before and after the intervention, in both the intervention area(s) and the comparison area(s). We conducted meta-analysis with the 'metan' function in the statistical software Stata 15, using a random effects model with inverse variance weighting. The relative incidence rate ratio (RIRR) effect size and its corresponding 95 percent confidence intervals (CIs) were calculated for all studies included in the meta-analysis. The RIRR can be interpreted as the relative proportional change in crime in the comparison area after the intervention, compared to the treatment area. The relative proportional change in crime in the treatment area is calculated using 1/RIRR. For ease of interpretation:

- An RIRR that is larger than 1 is evidence that the intervention is effective in reducing crime.
- An RIRR of 1 means there has been no change in crime in the treatment area, relative to the comparison area.
- An RIRR less than 1 means that crime has decreased in the comparison area after the intervention, relative to the treatment area.

For example, an RIRR of 1.25 indicates a 25 percent increase in crime in the comparison area, relative to the treatment area; an RIRR of 0.75 indicates a 25 percent relative decrease in crime in the comparison area.

The eligible studies were categorised to examine whether the impact of the street-level drug law enforcement interventions vary by:

- the size of the problem place targeted by the intervention, categorised as:
 - micro places (eg street corners, buildings, police beats, street segments); and
 - macro places (eg neighbourhoods, communities, police districts); or
- the type of policing approach, as defined in the 2007 review:
 - · hotspots policing;
 - · problem-oriented policing; and
 - · community-wide policing initiatives.

Hotspots policing strategies often consist predominantly of law enforcement tactics; however, the hotspots approach is strategically focused on reducing problems in small places with high concentrations of crime (hotspots).

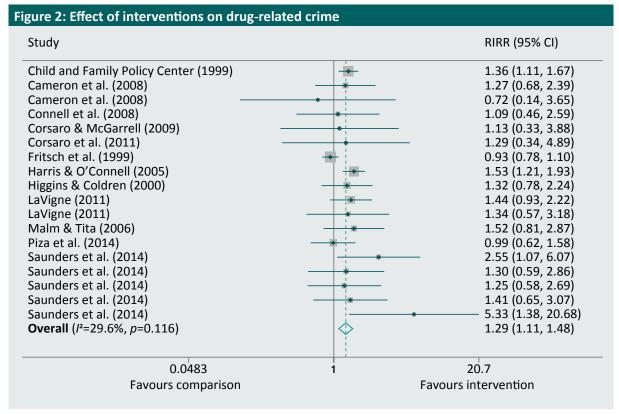
Problem-oriented policing approaches are defined as involving careful analysis of the underlying criminogenic factors that lead to crime problems and the development and implementation of tailored responses, and then the use of an assessment feedback loop to determine whether or not the interventions reduced the problems. Problem-oriented policing can be geographically focused or it can be focused on problem individuals, and the approach typically involves the forging of partnerships.

Community-wide policing interventions are defined as adopting a broad multi-agency approach, paying little attention to targeting repeat offenders, repeat victims or geographic concentrations of crime in a given jurisdiction. Initiatives that aim to improve police—citizen relationships in a neighbourhood, like the Weed and Seed program in the United States, are examples of community-wide policing interventions.

Impact of street-level interventions on drug crime

Eighteen studies examined the impact of street-level drug law enforcement on drug crime. The findings of these studies are summarised in Figure 2. Although only four studies show individually statistically significant impacts on drug crime, the overall synthesised effect shows that these place-level policing interventions significantly reduce drug crime in the treatment areas, relative to the comparison areas (RIRR=1.29, 95% CI: 1.11-1.48). The results also indicate that the impact of these place-level policing interventions is relatively stable, as there is no significant variation among the effects of the included studies (I^2 =29.6%, p=0.116).

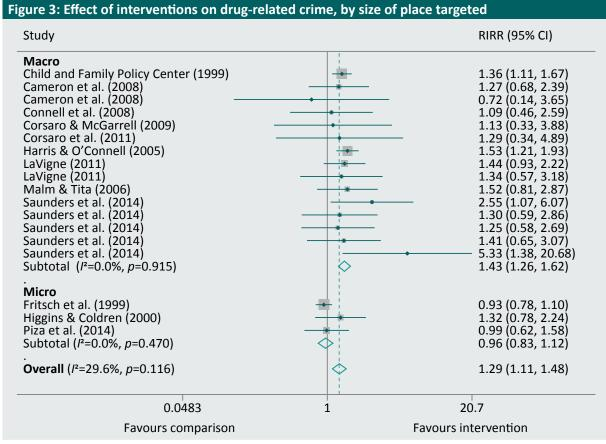
One other eligible study, reported in Adda et al. (2014a, 2014b), examined the impact of cannabis depenalisation on drug crime. As this intervention was anticipated to work in a very different manner from the other policing interventions, this study was synthesised separately. Cannabis depenalisation policing showed no significant impact on drug crime.



Note: Weights are from random effects analysis. RIRR=relative incidence rate ratio. CI=confidence interval

Moderator analysis: Intervention impact by size of place (drug crime)

Although the results of the overall analysis on drug crime indicated that there was not significant variability among the included studies, we examined whether the impact of the interventions on drug crime varies by the size of the place targeted by the intervention. Figure 3 provides the results of a moderator analysis which demonstrates that interventions targeted at macro levels of place (eg neighbourhoods, communities, police districts, cities) were more effective at reducing drug crime than interventions targeted at micro places (eg street corners, buildings, police beats, street segments). Interventions targeted at macro places significantly reduce drug crime in the treatment areas, relative to the comparison areas (RIRR=1.43, CI: 1.26–1.62), while interventions targeted at micro places show no significant impact on drug crime. The results also indicate that there is no significant variation among the effects of the included studies within each category of geography.



Note: Weights are from random effects analysis. RIRR=relative incidence rate ratio. CI=confidence interval

Moderator analysis: Intervention impact by type of policing approach (drug crime)

Figure 4 provides the results of a moderator analysis which examines whether the impact of the interventions on crime vary by the specific type of policing approach implemented, excluding depenalisation. The results demonstrate the effectiveness of both problem-oriented (RIRR=1.35, CI: 1.12–1.63) and community-wide (RIRR=1.42, CI: 1.22–1.65) policing strategies for reducing drug crime. The one study that evaluated hotspots policing (without problem-oriented strategies) showed no significant effect on drug crime. The results also indicate that there is no significant variation among the effects of the included studies within each category of policing strategy.

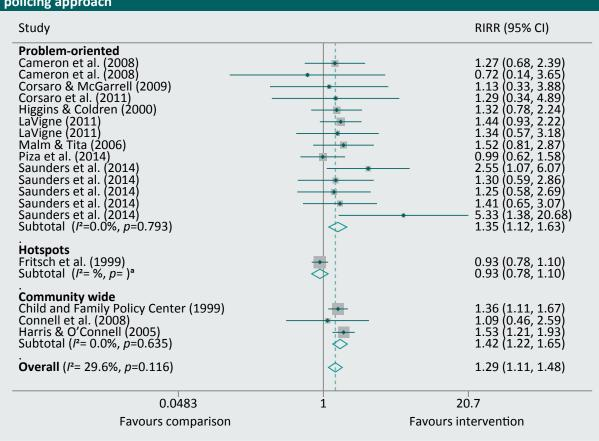
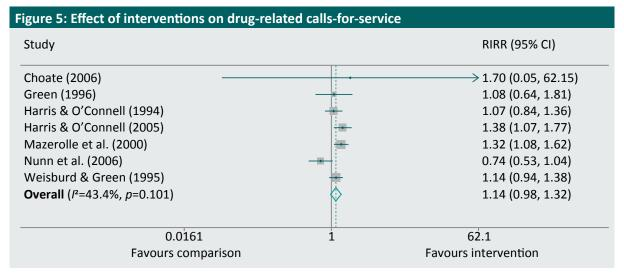


Figure 4: Effect of interventions (excluding depenalisation) on drug-related crime, by type of policing approach

a: A heterogeneity statistic (*F*) and *p*-value were not produced because there is only one study included in the moderator analyses Note: Weights are from random effects analysis. RIRR=relative incidence rate ratio. CI=confidence interval

Impact of street-level interventions on drug calls-for-service

Seven studies examined the impact of street-level drug law enforcement on drug-related calls-for-service. These studies are summarised in Figure 5. The overall synthesised effect shows that these place-level policing interventions have no significant effect on drug-related calls-for-service (RIRR=1.14, CI: 0.98–1.32). The results also indicate that there is no significant variation among the effects of the included studies.

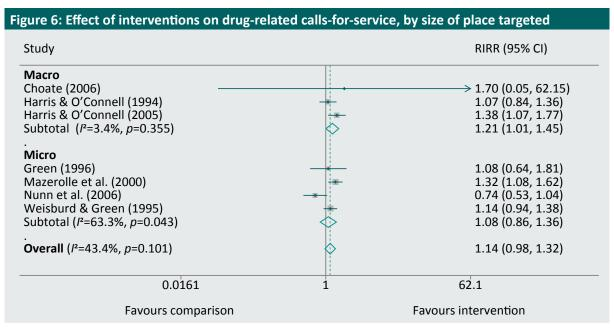


Note: Weights are from random effects analysis. RIRR=relative incidence rate ratio. CI=confidence interval

Moderator analysis: Intervention impact by type of size of place (calls-for-service)

Figure 6 provides the results of a moderator analysis which examines whether the impacts of the interventions on drug-related calls-for-service vary by size of the place targeted. The results demonstrate that interventions targeted at macro places significantly reduce drug-related calls-for-service in the treatment areas, relative to the comparison areas (RIRR=1.21, CI: 1.01–1.45), while interventions targeted at micro places show no significant impact on drug-related calls-for-service (RIRR=1.08, CI: 0.86–1.36). However, the results do not show a significant difference between the impact of interventions targeted at macro levels of place and interventions targeted at micro places.

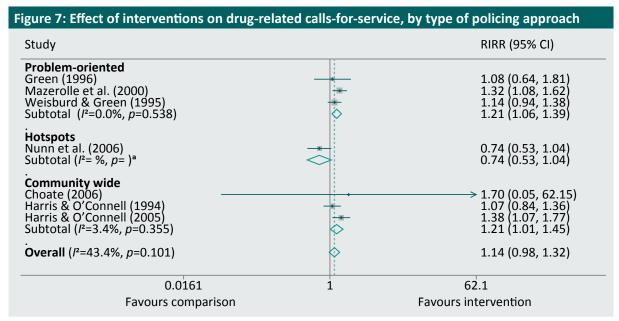
The results also indicate that, while there is no significant variation among the effects of the interventions targeted at macro places, there is significant variation in effectiveness among the micro-place interventions (I^2 =63.3%, p=0.043).



Note: Weights are from random effects analysis. RIRR=relative incidence rate ratio. CI=confidence interval

Figure 7 provides the results of a moderator analysis which examines whether the impact of the interventions on drug-related calls-for-service vary by the specific type of policing approach implemented. The results demonstrate that both problem-oriented policing interventions (RIRR=1.21, CI: 1.06–1.39) and community-wide policing interventions (RIRR=1.21, CI: 1.01–1.41) significantly reduce drug-related calls-for-service in the treatment areas, relative to the comparison areas, while one study that evaluated hotspots policing (without problem-oriented strategies) showed no significant effect on drug-related calls-for-service.

The results also show a significant difference between the impacts of problem-oriented policing and hotspots policing strategies, but no other significant differences among the three groups of strategies. The results also indicate that there is no significant variation among the effects within any of the three groups of strategies.



a: A heterogeneity statistic (*I*²) and *p*-value were not produced because there is only one study included in the moderator analyses Note: Weights are from random effects analysis. RIRR=relative incidence rate ratio. Cl=confidence interval

Discussion

This updated review of the impact of street-level drug law enforcement interventions on drug-related crime and calls-for-service highlights four key points. First, we note the substantial increase in the number of high-quality impact evaluations of place-focused drug law enforcement interventions since the original review in 2007. However, even with this increase in high-quality studies, we still observe a general lack of high-quality impact evaluations outside of the United States and a dearth of randomised controlled trials testing the effectiveness of place-focused drug law enforcement interventions in Australia, despite this trial type being the most robust method for determining whether or not an intervention works.

Second, we find that geographically targeted law enforcement interventions, overall, appear more effective for reducing drug crime than standard, unfocused approaches to street-level drug law enforcement. Nonetheless, the evidence around the effectiveness of place-focused drug law enforcement is less compelling when we consider drug-related calls-for-service as the measured outcome. This suggests that citizens may be not be as aware of drug dealing at the micro-place level (or perhaps not as willing to call the police), which is consistent with the findings of the original review.

Third, consistent with the 2007 review, we find that proactive problem-oriented and community-wide interventions, where police services partner with other entities, are more effective in reducing drug-related crime and calls-for-service than reactive hotspots interventions. As with the original review, we suggest that partnership approaches to tackling street-level crime problems are more effective ways for reducing ongoing drug problems than police working alone or in a reactive manner (eg hotspots policing or directed patrols).

Fourth, we find that street-level drug law enforcement approaches that focus on larger problem areas, such as neighbourhoods, suburbs and beats, tend to be more effective than approaches that focus on smaller, more micro problem places. Whether they are part of a community-wide or a problem-focused intervention, partnership approaches are likely easier to forge when they are focused on large geographic areas, like whole neighbourhoods or communities. In Australia, these could be partnerships with local drug treatment centres, city councils, local health and welfare clinics or community organisations (eg Neighbourhood Watch). These types of partners are likely to work across broad geographic areas rather than being narrowly focused on micro places. It may even be that the greater availability of partners at a broader, community-wide level is the reason why street-level drug law enforcement approaches are found to be more effective in larger problem areas than in micro places.

We recognise some limitations of our review. First, this is a partial update of the 2007 Campbell Collaboration review conducted by Mazerolle, Soole and Rombouts. We recognise in particular the changing landscape of street-level illicit drug use, particularly relating to the use of prescription drugs. Nevertheless, we have opted to retain the original eligibility criteria used in the 2007 review and have excluded studies focused on prescription drugs. However, we suggest that a new review that looks broadly at multi-sector responses to illicit prescription-drug use and distribution is needed. These new categories of drug use may or may not respond to street-level drug law enforcement interventions in the same way as is found in this review. Overall, we recommend that practitioners and policymakers focus on community-level, partnership approaches to tackling street-level drug problems in Australia.

References

URLs correct as at May 2020

Adda J, McConnell B & Rasul I 2014a. *Crime and the depenalisation of cannabis possession: Evidence from a policing experiment.* Centre for Economic Policy Research discussion paper no. 9914. http://papers.ssrn.com/sol3/papers.cfm?abstract_id=2444857

Adda J, McConnell B & Rasul I 2014b. Crime and the depenalisation of cannabis possession: Evidence from a policing experiment. *Journal of Political Economy* 122(5): 1130–1202. DOI: 10.1086/676932

Cameron A, Kolodinski E, May H & Williams N 2008. *Measuring the effects of video surveillance on crime in Los Angeles*. Californian Research Bureau, University of Southern California: School of Policy Planning and Development

Child and Family Policy Center 1999. *Des Moines Weed and Seed evaluation: Final report*. Des Moines: The Child and Family Policy Center

Choate DE 2006. *Kino Weed and Seed Coalition: A process and impact evaluation of a local Weed and Seed community site in Tucson, Arizona*. Phoenix, Arizona: Centre for Violence Prevention and Community Safety

Connell NM, Miggans K & McGloin JM 2008. Can a community policing initiative reduce serious crime? A local evaluation. *Police Quarterly* 11(2): 127–150. DOI: 10.1177/1098611107306276

Corsaro N 2013. The High Point Drug Market Intervention: Examining impact across target areas and offense types. *Victims & Offenders* 8(4): 416–445. DOI: 10.1080/15564886.2013.814613

Corsaro N, Brunson RK, Gau J & Oldham C 2011. *The Peoria pulling levers drug market intervention:* A review of program process, changes in perceptions, and crime impact. Report submitted to the Illinois Criminal Justice Information Authority. Dover, Delaware: Delaware Statistical Analysis Center

Corsaro N & McGarrell E 2009. *An evaluation of the Nashville Drug Market Initiative (DMI) pulling levers strategy.* East Lansing, Michigan: Michigan State University

Fritsch E, Caeti TJ & Taylor R 1999. Gang suppression through saturation patrol, aggressive curfew, and truancy enforcement: A quasi-experimental test of the Dallas Anti-Gang initiative. *Crime and Delinquency* 45(1): 122–139

Green L 1996. *Policing places with drug problems:* Drugs, health, and social policy *series: Volume 2*. Thousand Oaks: Sage Publications

Harris RJ & O'Connell JP 1994. *Eastside Substance Abuse Awareness Program evaluation*. Dover, Delaware: Delaware Statistical Analysis Center

Harris RJ, O'Connell JP & Wilhite S 2005. *Evaluation of Operation Weed & Seed in Wilmington, Delaware: 2001 to 2004* (document no. 10-02-08 05-07-06). Delaware: US Department of Justice

Higgins DF & Coldren JR 2000. *Evaluating gang and drug house abatement in Chicago*. Chicago, Illinois: Criminal Justice Authority

Higginson A, Eggins E, Mazerolle L & Stanko E 2015. *Global Policing Database* [database and protocol]. http://www.gpd.uq.edu.au

Higginson A & Mazerolle L 2014. Legitimacy policing of places: The impact on crime and disorder. *Journal of Experimental Criminology* 10(4): 429–457. DOI: 10.1007/s11292-014-9215- 6

Higginson A & Neville R 2014. SysReview [systematic review management software]. Brisbane: University of Queensland

La Vigne NG, Lowry SS, Markman JA & Dwyer AM 2011. *Evaluating the use of public surveillance cameras for crime control and prevention*. Washington, DC: US Department of Justice, Office of Community Oriented Policing Services

Lawton BA, Taylor RB & Luongo AJ 2005. Police officers on drug corners in Philadelphia, drug crime, and violent crime: Intended, diffusion, and displacement impacts. *Justice Quarterly* 22(4): 427–451. DOI: 10.1080/07418820500364619

Malm AE 2006. Marijuana cultivation in British Columbia: Using spatial and social network analysis techniques to inform evidence-based policy and planning (Doctoral thesis). Simon Fraser University, Canada. https://summit.sfu.ca/item/3674

Malm AE & Tita GE 2006. A spatial analysis of green teams: A tactical response to marijuana production in British Columbia. *Policy Sciences* 39(4): 361–377. DOI: 10.1007/sll077-006-9029-0

Mazerolle L, Eggins E, Higginson A & Stanko B 2017. Evidence-based policing as a disruptive innovation: The Global Policing Database as a disruption tool. In J Knotsson & L Tompson (eds), *Advances in evidence-based policing*. London, UK: Routledge: 117–138

Mazerolle L, Price J & Roehl J 2000. Civil remedies and drug control: A randomised field trial in Oakland, California. *Evaluation Review* 24(2): 212–241

Mazerolle L, Soole DW & Rombouts S 2007. Street-level drug law enforcement: A meta-analytic review. *Campbell Systematic Reviews* 3(1): 1–47. https://doi.org/10.4073/csr.2007.2

McCabe JE 2009. The narcotics initiative: An examination of the NYPD approach to drug enforcement, 1995-2001. *Criminal Justice Policy Review* 20(2): 170–187. DOI: 10.1177/0887403408327919

McConnell BI 2015. *Essays on the economics of crime and criminal sentencing* (Doctoral thesis). University College London, UK. http://discovery.ucl.ac.uk/1469566/

Nunn S, Quinet K, Rowe K & Christ D 2006. Interdiction day: Covert surveillance operations, drugs, and serious crime in an inner-city neighbourhood. *Police Quarterly* 9(1): 73–99. DOI: 10.1177/1098611105274467

O'Connell J, Perkins M & Zepp J 2004. Weed and Seed crime pattern data analysis. Washington, DC: Office of Justice Programs, US Department of Justice

Piza EL, Caplan JM, Kennedy L W & Gilchrist AM 2015. The effects of merging proactive CCTV monitoring with directed police patrol: A randomised controlled trial. *Journal of Experimental Criminology* 11(1): 43–69. DOI: 10.1007/s11292-014-9211-x

Ritter A, McLeod R & Shanahan M 2013. *Government drug policy expenditure in Australia – 2009/10* (Drug Policy Modelling Program Monograph no. 24). Sydney, NSW: National Drug and Alcohol Research Centre. https://ndarc.med.unsw.edu.au/resource/24-government-drug-policy-expenditure-australia-200910

Robinson JB 2008. Measuring the impact of a targeted law enforcement initiative on drug sales. *Journal of Criminal Justice* 36(1): 90–101. DOI: 10.1016/j.jcrimjus.2007.12.003

Roman CG, Cahill M, Coggeshall M, Lagerson E & Courtney S 2005. *The Weed and Seed initiative and crime displacement in South Florida: An examination of spatial displacement associated with crime control initiatives and the redevelopment of public housing.* Washington, DC: Urban Institute, Justice Policy Centre

Saunders J, Lundberg R, Braga AA, Ridgeway G & Miles J 2015. A synthetic control approach to evaluating place-based crime interventions. *Journal of Quantitative Criminology* 31(3): 413–434. DOI: 0.1007/s10940-014-9226–5

Shoaf LC 2005. *Evaluation of the Akron Weed and Seed Program: 2000–2004*. Columbus, Ohio: Ohio Office of Criminal Justice Services

Telep CW & Hibdon J 2018. Community crime prevention in high-crime areas: The Seattle neighbourhood group hot spots project. *City & Community* 17(4): 1143–1167. DOI: 10.1111/cico.12342

Weisburd D & Green L 1995. Policing drug hot spots: The Jersey City Drug Market Analysis Experiment. *Justice Quarterly* 12(4): 711–735

Weisburd D & Majmundar MK (eds) 2018. *Proactive policing: Effects on crime and communities.* Washington, DC: National Academies Press

Appendix

Table A1: Summary of e	Table A1: Summary of eligible studies				
Study name	Location	Intervention, participants, research design	Outcome measured		
Adda et al. (2014a) Adda et al. (2014b) McConnell (2015)	United Kingdom (Lambeth, London)	Problem-oriented	Drug offences (arrests)		
		Macro places (boroughs)			
		Quasi-experiment			
Cameron et al. (2008)	United States (Los Angeles, California)	Hotspots	Rates of drug crime		
		Micro places (housing estates, specific streets)			
		Quasi-experiment			
Child and Family Policy	United States (Des Moines, Iowa)	Community-wide	Drug/narcotic violations, total number of offences		
Center (1999)		Macro places (neighbourhoods)			
		Quasi-experiment			
Choate (2006)	United States (Tucson, Arizona)	Community-wide	Drug-related calls-for-		
		Macro places (neighbourhoods)	service		
		Quasi-experiment			
Connell, Miggans &	United States (not	Community-wide	Rates of drug crime		
McGloin (2008)	otherwise specified)	Macro places (suburbs)			
		Quasi-experiment			
Corsaro (2013)	United States (High Point,	Problem-oriented	Drug offences		
	North Carolina)	Macro places (neighbourhoods)			
		Quasi-experiment			
Corsaro et al. (2011)	United States (Peoria, Illinois)	Problem-oriented	Rates of drug crime		
		Macro places (police districts)			
		Quasi-experiment			
Corsaro et al. (2009)	United States (Nashville, Texas)	Problem-oriented	Rates of drug crime		
		Macro places (neighbourhoods)			
		Quasi-experiment			
Fritsch et al. (1999)	United States (Dallas, Texas)	Hotspots	Drug offences (arrests)		
		Micro places (patrol beats)			
		Quasi-experiment			
Harris et al. (2005)	United States (West Centre City, Wilmington, Delaware)	Community-wide	Number of drug- related arrests and drug complaints		
		Macro places (neighbourhoods)			
		Quasi-experiment			

Table A1: Summary of e	Table A1: Summary of eligible studies (cont.)				
Study name	Location	Intervention, participants, research design	Outcome measured		
Harris & O'Connell (1994)	United States (Wilmington, Delaware)	Community-wide	Drug-related calls-for- service		
		Macro places (neighbourhoods)			
		Quasi-experiment			
Higgins & Coldren (2000)	United States (Chicago, Illinois)	Problem-oriented	Drug-related arrests calls-for-service		
		Micro places (police districts in Chicago)			
		Quasi-experiment			
La Vigne et al. (2011)	United States (Chicago, Illinois)	Problem-oriented	Rates of drug crime		
		Macro place (census block groups)			
		Quasi-experiment			
Lawton et al. (2005)	United States (Philadelphia, Pennsylvania)	Hotspots	Rates of drug crime		
		Micro places (street segments /addresses)			
		Quasi-experiment			
Malm (2006); Malm &	Canada (British Columbia)	Problem-oriented	Yearly rates of marijuana production		
Tita (2006)		Macro places (areas in British Columbia)			
		Quasi-experiment			
Mazerolle et al. (2000)	United States (Oakland, California)	Problem-oriented	Drug-related calls-for- service		
		Micro places (street blocks)			
		Randomised experiment			
McCabe (2009)	United States (Queens County, New York)	Community-wide	Arrests for controlled substances		
		Macro places (police precincts)			
		Randomised experiment			
Nunn et al. (2006)	United States (Brightwood, Indianapolis, Indiana)	Hotspots	Drug-related calls-for- service		
		Micro places (streets)			
		Quasi-experiment			
O'Connell et al. (2004)	United States (multiple locations)	Community-wide	Rates of drug crime		
		Macro places			
		Quasi-experiment			
Piza et al. (2015)	United States (Newark, New Jersey)	Problem-oriented	Number of drug crime incidents		
		Micro places (CCTV cameras on street segments)			
		Randomised experiment			

Study name	Location	Intervention, participants, research design	Outcome measured
Robinson (2008)	United States (Portland, Oregon)	Problem-oriented	Drug sales arrests
		Macro places (Portland city)	
		Quasi-experiment	
Roman et al. (2005)	United States (Miami, Florida)	Community-wide	Rates of drug crime
		Macro places (neighbourhoods)	
		Quasi-experiment	
Saunders et al. (2015)	United States (High Point, North Carolina)	Problem-oriented	Monthly number of drug crimes and calls-for-service
		Macro places (neighbourhoods)	
		Quasi-experiment	
Shoaf (2005)	United States (Akron, Ohio)	Community-wide	Rates of drug crime
		Macro places (cities)	
		Quasi-experiment	
Telep & Hibdon (2018)	United States (Seattle, Washington)	Hotspots	Drug-related calls-for- service
		Macro areas (residential areas/blocks)	
		Quasi-experiment	
Weisburd & Green (1995)	United States (Jersey City, New Jersey)	Problem-oriented	Drug-related calls-for- service
		Micro places (street blocks)	
		Randomised experiment	

Trends & issues in crime and criminal justice

Lorraine Mazerolle is a Professor of Criminology in the School of Social Science at the University of Queensland.

Elizabeth Eggins is a Research Fellow in the School of Social Science at the University of Queensland.

Angela Higginson is a Senior Lecturer in Criminology in the School of Justice at the Queensland University of Technology.

General editor, *Trends & issues in crime and criminal justice* series: Dr Rick Brown, Deputy Director, Australian Institute of Criminology. Note: *Trends & issues in crime and criminal justice* papers are peer reviewed. For a complete list and the full text of the papers in the *Trends & issues in crime and criminal justice* series, visit the AIC website at: aic.gov.au

ISSN 1836-2206 (Online)
ISBN 978 1 925304 64 0 (Online)
©Australian Institute of Criminology 2020
GPO Box 1936
Canberra ACT 2601, Australia
Tel: 02 6268 7166

Disclaimer: This research paper does not necessarily reflect the policy position of the Australian Government

aic.gov.au