



### Smoking Prevalence Tracker Half Year - 2017 Infographic

(This information relates to data collected in the months of March & June)

Survey carried out by Ipsos MRBI on behalf of the HSE

### **Headline Data**

Smoking Prevalence: 17.6%

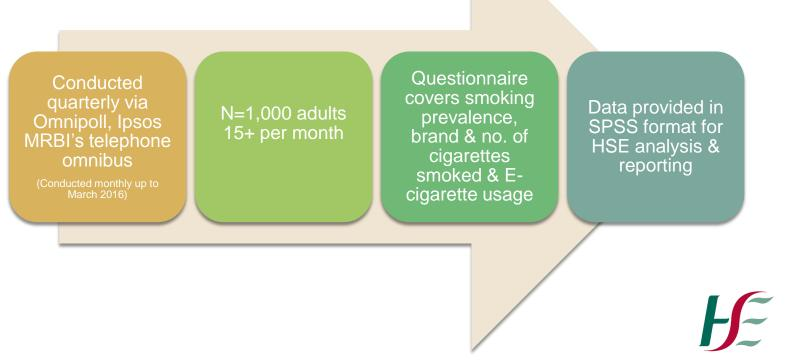
E Cigarette Use: 5.6%

Roll Your Own (RYO): 29.5% (% of Smokers using RYO)



### Smoking Prevalence Tracker - Methodology Tracker Commenced in July 2002

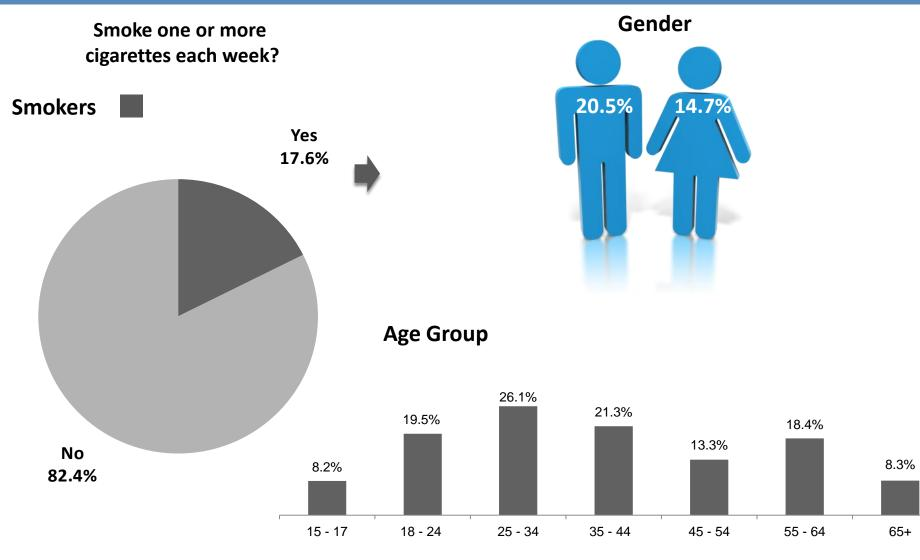
(Conducted monthly up to March 2016, now quarterly; results relate to surveys conducted in March & June 2017)



Feidhmeannacht na Seirbhíse Sláinte Health Service Executive

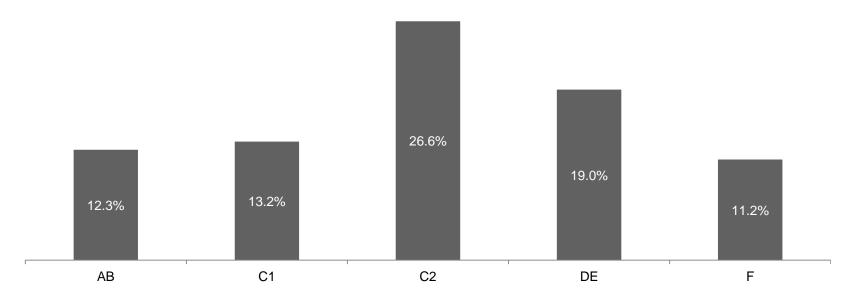
## **Cigarette Smoking Prevalence**

Q.1 Do you smoke one or more cigarettes each week, whether packaged or roll your own?



# Cigarette Smoking Prevalence by Socio-Economic Group

Q.1 Do you smoke one or more cigarettes each week, whether packaged or roll your own?



#### **Socio-Economic Group**

Smoking prevalence is highest amongst those in the C2 and DE socio-economic groups, with those in the F & AB categories being least likely to smoke. Social Class Categorisation Source: AIMRO Standard Guide for Social Class – Further details available on HSE website